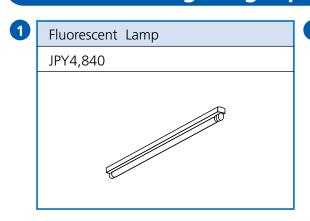

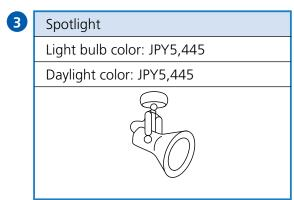
Electricity

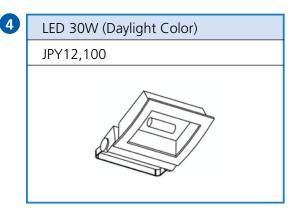
- In case of using the Rental Display System, it is not required to submit "Electrical Service (I)".
- The Rental Display System includes basic electrical service. In case you need extra lighting, it is required to fill in "Electrical Service (I)" to apply.
- If you require extra lighting, note that the additional primary wiring and branch circuit construction is required, regardless of the current wiring circuit construction and electrical consumption.
- Exhibitors are requested to refrain from bringing their own lighting equipment to avoid any electrical trouble on site. If there are any other items you require, contact the official contractor directly.
- Total price is calculated by adding the amount in (A), (C) and (D). Amount in (C) and (D) depend on the wattage of the lighting equipment you order.
- Amount indicated in (C) includes both construction and electricity consumption charge.
- Amount in (C) and (D) will be automatically charged according to the equipment you order. The period or the span in which the electricity is consumed is irrelevant. e.g. Either when the electricity was consumed from 8:00am (move-in time) or from 10:00am, the amount charged in (C) and (D) will be the same.

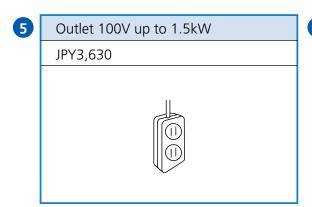
Rental Lighting Equipment Catalogue

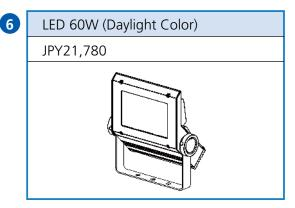












^{*10%} consumption tax included.

^{*}Order these equipment by submitting the form "Electrical Service (${\rm I\hspace{-.1em}I}$)".

| Electrical Service (I) | | | | | |
|--------------------------|---|----------|--|--|--|
| Send this Form to: | SUZUKI DENKI Co., Ltd. Contact: Ms. Arai / Mr. Toda TEL: +81-3-3842-8201 E-mail: content-tokyo@suzukidenki.co.jp | | Oct. 11 (Fri) | | |
| Show Title: | | Booth #: | _ | | |
| Company | Name: | 1 | | | |
| Contact (Mr./Ms.): | | TEL: | | | |
| E-mail: | | I | | | |
| | ors who do not apply for the Rental Display I. Please fill in the blanks below and submit v | | apply for this service to use electricity in | | |
| Summary o | of Total Cost | | | | |

| Sub-Total of (A) | JPY |
|-------------------------|-----|
| Sub-Total of (C) | JPY |
| Sub-Total of (D) | JPY |
| Grand Total (A)+(C)+(D) | JPY |


Primary Wiring Service for:

- -Space Only Exhibitors
- -Rental Display System Exhibitors who request a different power supply

| 100V single phase | 50Hz | kW | JPY |
|-------------------|------|----|-----|
| 200V single phase | 50Hz | kW | JPY |
| 200V three phase | 50Hz | kW | JPY |

Position

• Please specify the position of the main switch or submit a booth layout which indicates the position of the main switch.



Front of Booth

Send confirmation of order to:

| Name: | TEL: |
|---------|------|
| E-mail: | |

Send invoice to:

| Name: | TEL: |
|----------|---------|
| Company: | E-mail: |

Notes for Application:

- Forward all inquiries via **E-mail**. (See the contact details above.)
- Submit a **booth layout** which indicates all of your equipment and wattage per each.
- < SUPPLY HOURS >

noon – 10:00pm The 2nd day of move-in

The 1st day of the show 8:00am - the end of the show The 2nd day of the show 8:30am – the end of the show The last day of the show 8:30am – the end of the show

*Contact directly to the contractor for early / late electrical supply or any other inquiries.

Method of Payment

Only [Square] payments by credit card(AMEX, VISA or Master) are supported. The payment deadline is the Friday two weeks before the exhibition.

Please contact Suzuki Electric by email if you have any questions or concerns about payment methods.

Electrical Service (I)

Send this Form to:

SUZUKI DENKI Co., Ltd.

Contact: Ms. Arai / Mr. Toda TEL: +81-3-3842-8201

E-mail: content-tokyo@suzukidenki.co.jp

Oct. 11 (Fri)

| Show Title: | Booth #: | | | |
|--------------------|----------|--|--|--|
| Company Name: | | | | |
| Contact (Mr./Ms.): | TEL: | | | |
| E-mail: | | | | |
| | | | | |

Person in charge: Mr./Ms. ___

Connections at 100V (Secondary Wiring)

Your electrical contractor: _____

*10% consumption tax included

| Lighting Equipment | Amount* | | | Watts | | |
|--|------------------------|-----------|---------------|--------|-------|----|
| 1. Fluorescent Lamp | JPY 4,840 × | pcs.= JPY | | | pcs.= | W |
| 2. Spotlight with arm | IDV 6 OFO | ncs – IDV | | | n.cc | W |
| (☐ Light bulb color /☐ Daylight color) | JPY 6,050 × | pcs.= JPY | | | pcs.= | VV |
| 3. Spotlight | IDV E 44E | pcs.= JPY | | | 20.55 | W |
| (☐ Light bulb color /☐ Daylight color) | JPY 5,445 × | | | | pcs.= | VV |
| 4. LED 30W (Daylight color) | JPY 12,100 × | pcs.= JPY | | | pcs.= | W |
| 5. Outlet 100V up to 1.5kW | JPY 3,630 × | pcs.= JPY | | (W) x | pcs.= | W |
| 6. LED 60W (Daylight color) | JPY 21,780 × | pcs.= JPY | | | pcs.= | W |
| | Total Amount (A) = JPY | | Total Watts (| B) = | W | |

^{*}Please contact the contractor when you need outlets for 200V.

Primary Wiring

Total Watts (B) Amount (C)

under 1kW JPY 13,200

1.01~2.0kW JPY 26,400

2.01~3.0kW JPY 39,600

3.01~4.0kW JPY 52,800

Above 4.01kW JPY 13,200/1.0kW

Total Watts (B) Amount (D)
under 1.5kW JPY 6,050
1.51~3.0kW JPY 12,100
3.01~4.5kW JPY 18,150

4.51~6.0kW

Above 6.01kW

Branch Circuit

Construction

JPY 24,200

JPY 6,050/1.5kW